

# Infrared CO2 Sensor Module (Model: MH-Z19B)

**User's Manual** 

(Version: 1.7)

Issue Date. 2020.10.15

Zhengzhou Winsen Electronics Technology Co., Ltd
ISO9001 certificated company

**Statement** 

This manual's copyright belongs to Zhengzhou Winsen Electronics Technology Co., LTD. Without

the written permission, any part of this manual shall not be copied, translated, stored in database

or retrieval system, also can't spread through electronic, copying, record ways.

Thanks for purchasing our product. In order to let customers use it better and reduce the faults

caused by misuse, please read the manual carefully and operate it correctly in accordance with the

instructions. If users disobey the terms or remove, disassemble, change the components inside of

the sensor, we shall not be responsible for the loss.

The specific such as color, appearance, sizes &etc., please in kind prevail.

We are devoting ourselves to products development and technical innovation, so we reserve the

right to improve the products without notice. Please confirm it is the valid version before using this

manual. At the same time, users' comments on optimized using way are welcome.

Please keep the manual properly, in order to get help if you have questions during the usage in the

future.

Zhengzhou Winsen Electronics Technology CO., LTD.

### MH-Z19B NDIR CO2 Module

### 1. Profile

MH-Z19B NDIR infrared gas module is a common type, small size sensor, using non-dispersive infrared (NDIR) principle to detect the existence of CO2 in the air, with good selectivity, non-oxygen dependent and long life. Built-in temperature compensation; and it has UART output and PWM output. It is developed by the tight integration of mature infrared absorbing gas detection technology, precision optical circuit design and superior circuit design.

# 2. Applications

\*HVAC refrigeration

\*Air cleaner device

\*Indoor air quality monitoring

\*Smart home

\*Ventilation system

\*School

### 3. Main Features

Chamber is gold plated, water-proof and anti-corrosion High sensitivity, low power consumption Good stability

Temperature compensation, excellent linear output

Multiple output modes: UART, PWM

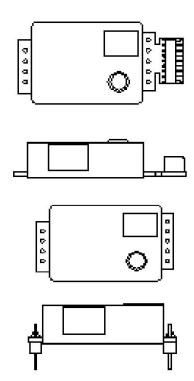
Long lifespan

Anti-water vapor interference, anti-poisoning

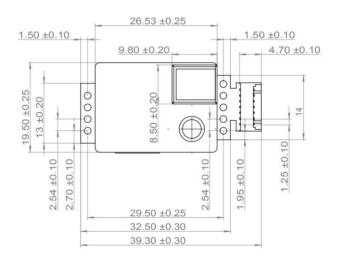
### 4. Structure

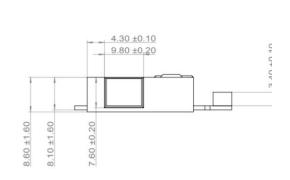






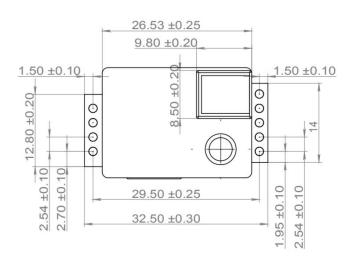
### **Terminal connection type:**

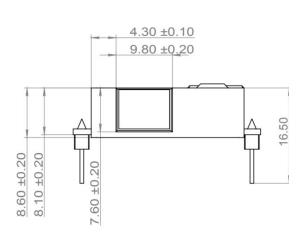




Unit: mm

### Pins connection type:



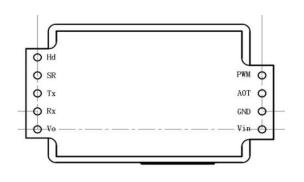


Pin is the common standard type with square cross section.

### Pins connection type:

Pin	Pin Definition
Vin	Positive pole of power (Vin)
GND	Negative pole of power (GND)
PWM	PWM
Hd	HD(zero point calibration, low level
	lasting for over 7s is effective)
Rx	UART(RXD)TTL Level data input
Tx	UART(TXD)TTL Level data output
Vo	reserved
SR	reserved
AOT	reserved

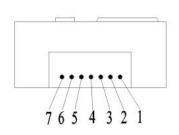
Tel: 86-371-67169097/67169670 Fax: 86-371-60932988



Terminal connection type:

Email: sales@winsensor.com

Pin	Terminal pin Definition	
Pin 1	reserved	
Pin 2	reserved	
Pin 3	Negative Pole of power (GND)	
Pin 4	Positive Pole of power(Vin)	
Pin 5	UART(RXD)TTL Level data input	
Pin 6	UART(TXD)TTL Level data output	
Pin 7	reserved	



Note: All the pins for reserved must be vacant while the sensor is working.

# 5. Detection range and accuracy

Detection Gas	Formula	Detection Range	Accuracy
		400~2000ppm	
Carbon Dioxide	CO2	400~5000ppm	± (50ppm+5% reading value)
		400~10000ppm	

# 6. Main parameters

Model No.	MH-Z19B	
Detection Gas	CO2	
Working voltage	4.5 ~ 5.5 V DC	
Average current	< 20mA (@5V power supply)	
Peak current	150mA (@5V power supply)	
Interface level	3.3 V (Compatible with 5V)	
Detection Range	400~2000/5000/10000ppm(optional)	
Output signal	Serial Port (UART) (TTL level 3.3V)	
	PWM	
Preheat time	3 min	
Response Time	T <sub>90</sub> < 120 s	
Working temperature	-10 ~ 50 °C	
Working humidity	0 ~ 95% RH (No condensation)	
Weight	5 g	
Lifespan	> 5 years	

## 7. Output

PWM output				
Take 400~2000ppm for example				
CO2 output range	400~2000ppm			
Cycle	1004ms±5%			
Cycle start high level output	2ms(theoretical value)			
The middle cycle	1000ms±5%			
cycle end low level output	2ms(theoretical value)			
CO2 concentration: Cppm=2000×(TH-2ms)/(TH+TL-4ms)				
C <sub>ppm</sub> : CO2 concentration could be calculated by PWM output				
TH high level output time during cycle				
TL low level output time during cycle				
202 m s  400 ppm — 502 m s  1000 ppm — 752 m s  1500 ppm — 1002 m s  2000 ppm — 2 m s				

### 9. Notes

- 9.1 Please avoid the pressure of its gilded plastic chamber from any direction, during welding, installation, and use.
- 9.2 When placed in small space, the space should be well ventilated, especially for diffusion window.
- 9.3 The module should be away from heat, and avoid direct sunlight or other heat radiation.
- 9.4 The module should be calibrated termly, the suggested period is not longer than 6 months.
- 9.5 Do not use the sensor in the high dusty environment for long time.
- 9.6 To ensure the normal work, the power supply must be among 4.5V~5.5V DC rang, the power current must be not less than 150mA. Out of this range, it will result in the failure of the sensor. (The concentration output is low, or the sensor can not work normally.)
- 9.7 During the zero point calibration procedure by manual, the sensor must work in stable gas environment (400ppm) for over 20 minutes. Connect the HD pin to low level (0V) for over 7 seconds.
- 9.8 Forbid using wave soldering for the sensor.
- 9.9 When soldering with soldering iron, set the temperature to be (350  $\pm$  5)  $^{\circ}$  C, and soldering time must be within 3 seconds.

Tel: 86-371-67169097/67169670 Fax: 86-371-60932988 Email: <a href="mailto:sales@winsensor.com">sales@winsensor.com</a>

9.0 As for pin version sensor, it is recommended to use soldering socket to directly insert or remove sensors for convenient maintenance.

Tel: 86-371-67169097/67169670 Fax: 86-371-60932988 Email: sales@winsensor.com