

Air-Quality Gas Sensor

(Model: MP801)

Manual

Version: 1.2

Valid From: 2021.07.17

Zhengzhou Winsen Electronics Technology Co., Ltd

Statement

This manual copyright belongs to Zhengzhou Winsen Electronics Technology Co., LTD. Without the written permission, any part of this manual shall not be copied, translated, stored in database or retrieval system, also can't spread through electronic, copying, record ways.

Thanks for purchasing our product. In order to let customers use it better and reduce the faults caused by misuse, please read the manual carefully and operate it correctly in accordance with the instructions. If users disobey the terms or remove, disassemble, change the components inside of the sensor, we shall not be responsible for the loss.

The specific such as color, appearance, sizes &etc, please in kind prevail.

We are devoting ourselves to products development and technical innovation, so we reserve the right to improve the products without notice. Please confirm it is the valid version before using this manual. At the same time, users' comments on optimized using way are welcome.

Please keep the manual properly, in order to get help if you have questions during the usage in the future.

Zhengzhou Winsen Electronics Technology CO., LTD

MP801 Air-Quality Gas Sensor

Profile

MP801 gas sensor is for air quality. It adopts multilayer thick film manufacturing technology. The heater and metal oxide semiconductor material on the ceramic substrate of subminiature Al_2O_3 are fetched out by electrode down-lead, encapsulated in metal socket and cap. Conductivity of the sensor is affected by the concentration of target gas. The higher the concentration is, the higher conductivity of sensor gets. Users can adopt simple circuit to convert variation of conductivity into output signal corresponding to gas concentration.



Features

High sensitivity to **benzene**, **toluene**, **alcohol**, **smoke**; quick response and resume; low power consumption, simple detection circuit, good stability and long life.

Main Application

It is used in occasions such as household and office for harmful gas detection, automatic exhaust device, air cleaner&etc.

Technical Parameters Stable 1.

Model			MP801
Sensor Type			Semiconductor flat surfaced sensor
Standard Encapsulation			Metal Cap
Detection Gas			benzene, toluene, methanal, alcohol,
			smoke
Detection range			0.5~1000ppm (alcohol)
Standard circuit	Loop voltage	V _C	≤24V DC
	Heating voltage	V _H	$5.0 \text{V} \!\pm\! 0.1 \text{V}$ AC or DC
	Load resistance	R _L	Adjustable
	Heating resistance	R _H	95 $\Omega \pm$ 10 Ω (Room Temp.)
sensor features in	Heating consumption	P _H	≤300mW
standard test	Surface resistance	R_{S}	1K Ω \sim 15K Ω (in 10ppm alcohol)
condition	Sensitivity	S	Rs(in air)/Rs(in 10ppm alcohol) ≥2
	Concentration slope	α	≤0.6(R 50ppm/R 10ppm alcohol)
Standard	Temperature, humidity		20°C±2°C; 65%±5%RH
condition of	Standard test circuit		VC/VH :5.0V±0.1V
test	Warm-up time		More than 48 hours

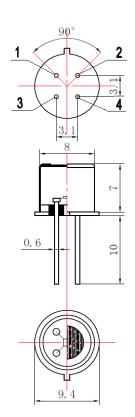


Fig1. Sensor Structure

Tel: 86-371-67169097/67169670 Fax: 86-371-60932988 Email: sales@winsensor.com



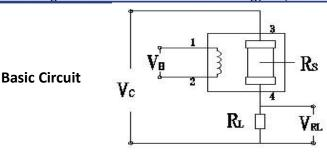


Fig2. MP801 Test Circuit

Instructions: The above fig is the basic test circuit of MP801. The sensor requires two voltage: heater voltage (V_H) and circuit voltage (V_C). The V_H supply specific working temperature for the sensor, it can use AC or DC. V_{RL} is the voltage of load resistance R_L which is in series with sensor; V_C supply power for Load resistance R_L . They must adopt DC power.

Description of Sensor Characters

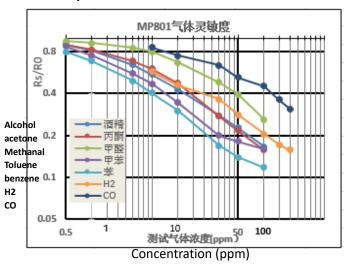


Fig3.Typical Sensitivity Curve

Rs means resistance in target gas with different concentration, R_0 means resistance of sensor in clean air. All tests are finished under standard test conditions.

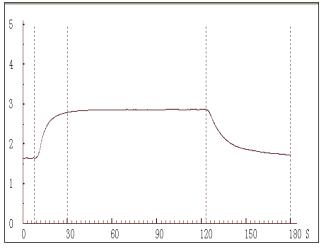


Fig5.Responce and Resume(10ppm Alcohol)

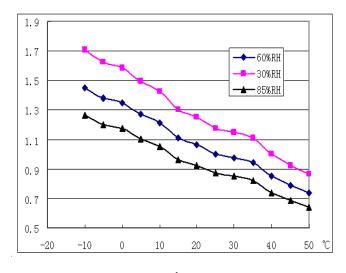


Fig4.Typical temperature/humidity characteristics

Rs means resistance of sensor in 10ppm alcohol under different tem. and humidity. Rso means resistance of the sensor in 10ppm alcohol under $20^{\circ}\text{C}/65\%\text{RH}$.

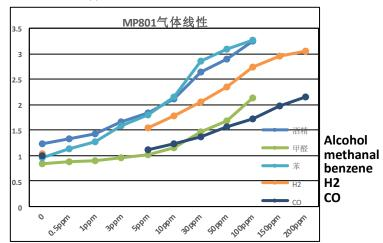


Fig6.Linearity curve

Fig7.long-term Stability of MP801

NOTE: Test is finished in standard test conditions, the abscissa is observing time and the ordinate is V_{RL}.

Cautions

1 .Following conditions must be prohibited

1.1 Exposed to volatilizable organic silicon steam

Sensing material will lose sensitivity and never recover if the sensor absorbs organic silicon steam. Sensors must avoid exposing to silicon bond, fixature, silicon latex, putty or plastic contain silicon environment.

1.2 High Corrosive gas

If the sensors are exposed to high concentration corrosive gas (such as H_2S , SO_X , Cl_2 , HCl etc.), it will not only result in corrosion of sensors structure, also it cause sincere sensitivity attenuation.

1.3 Alkali, Alkali metals salt, halogen pollution

The sensors performance will be changed badly if sensors be sprayed polluted by alkali metals salt especially brine, or be exposed to halogen such as fluorine.

1.4 Touch water

Sensitivity of the sensors will be reduced when spattered or dipped in water.

1.5 Freezing

Do avoid icing on sensor's surface, otherwise sensing material will be broken and lost sensitivity.

1.6 Applied higher voltage

Applied voltage on sensor should not be higher than stipulated value, even if the sensor is not physically damaged or broken, it causes down-line or heater damaged, and bring on sensors' sensitivity characteristic changed badly.

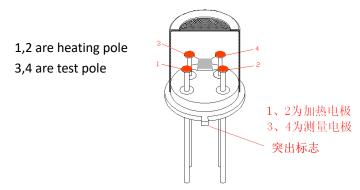
1.7 Voltage on wrong pins

As Fig8,Pin 1 and Pin 2 connect to heater power supply, Pin 3 and Pin 4 connect to test power supply ground;The heater power and test power can use same power circuit but must satisfy the power supply.

Note:Please not the bulge, the two pins closed to is are heating pole.

Fig8. Pins Schematic Diagram





2 .Following conditions should be avoided

2.1 Water Condensation

Indoor conditions, slight water condensation will influence sensors' performance lightly. However, if water condensation on sensors surface and keep a certain period, sensors' sensitive will be decreased.

2.2 Used in high gas concentration

No matter the sensor is electrified or not, if it is placed in high gas concentration for long time, sensors characteristic will be affected. If lighter gas sprays the sensor, it will cause extremely damage.

2.3 Long time storage

The sensors resistance will drift reversibly if it's stored for long time without electrify, this drift is related with storage conditions. Sensors should be stored in airproof bag without volatile silicon compound. For the sensors with long time storage but no electrify, they need long galvanical aging time for stability before using. The suggested aging time as follow:

Stable2.

Storage Time	Suggested aging time
Less than one month	No less than 48 hours
1 ~ 6 months	No less than 72 hours
More than six months	No less than 168 hours

2.4 Long time exposed to adverse environment

No matter the sensors electrified or not, if exposed to adverse environment for long time, such as high humidity, high temperature, or high pollution etc., it will influence the sensors' performance badly.

2.5 Vibration

Continual vibration will result in sensors down-lead response then break. In transportation or assembling line, pneumatic screwdriver/ultrasonic welding machine can lead this vibration.

2.6 Concussion

If sensors meet strong concussion, it may lead its lead wire disconnected.

2.7 Usage Conditions

2.7.1For sensor, handmade welding is optimal way. The welding conditions as follow:

Soldering flux: Rosin soldering flux contains least chlorine

Homothermal soldering iron
Temperature: ≤350°C
Time: less than 3 seconds

If disobey the above using terms, sensors sensitivity will reduce.